

Desktop Charger



Unite DS-4/2 – Front view



Unite DS-4/2 – Rear view



Unite DS-4/2 with Unite transmitters and receivers (not included in the delivery)

### **F**EATURES

- Desktop charger for Unite transmitters and receivers with 4 charging compartments – – 2 of them are compatible with the Unite TH handheld transmitter
- Power on indicator
- 12 V DC connection for power supply unit

## **TECHNICAL SPECIFICATIONS**

### Power supply unite

### XP Power VET36US120C2-JA for Unite DS-4/2

AC input	. 90 - 264 V, 47 - 63 Hz
Nominal current	. 0.8 A @ 100 V AC
Power consumption	25 W with 4 charging
	compartments
Output voltage	. 12 V DC, 3 A

#### Charger

approx. 4 hrs.
0 to +30 °C
-20 to +50 °C
0 to 90%
147.5 x 75.5 x 78.5 mm
530 g
4 of which are 2 combined charging compartments for handheld / bodypack devices

### **APPLICATIONS**

The Unite DS-4/2 desktop charger is used for charging the batteries integrated in the in the Unite transmitters and receivers.

The desktop charger can be attached to a table top via two holes at the bottom.

The Unite DS-4/2 desktop charger provides a maximum of 4 charging compartments, 2 of them are compatible with the Unite TH handheld transmitter. The charging state of the batteries is displayed via the status indicator on the appropriate transmitter or receiver.

### VERSION

Unite DS-4/2

Cockpit desktop charger for a maximum of 4 Unite bodypack transmitters / receivers. 2 of the 4 charging compartments are compatible with the Unite TH handheld transmitter. Incl. power supply unit.. Order # 717.916

### **SUPPLIED ACCESSORIES**

- XP Power VET36US120C2-JA power supply unit
- Quick start guide

1 of 6

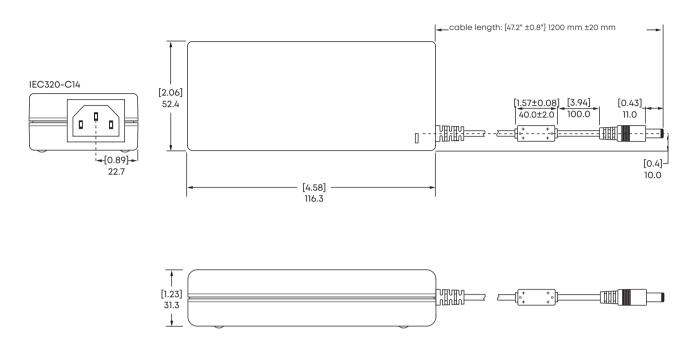
beyerdynamic GmbH & Co. KG Theresienstr. 8 •74072 Heilbronn – Germany Tel. +49 (0) 71 31 / 617 - 300 • info@beyerdynamic.de • www.beyerdynamic.com

For further distributors worldwide, please go to www.beyerdynamic.com Non-contractual illustrations. Contents subject to change without notice. E1 / Unite DS-4/2 (02.20)

# beyerdynamic

### DIMENSIONS

#### Power supply unit



All dimensions in mm and [inch].

2 of 6

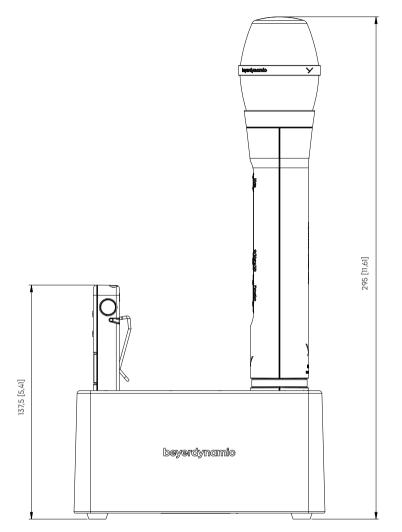
beyerdynamic GmbH & Co. KG Theresienstr. 8 •74072 Heilbronn – Germany Tel. +49 (0) 71 31 / 617 - 300 • info@beyerdynamic.de • www.beyerdynamic.com

For further distributors worldwide, please go to www.beyerdynamic.com Non-contractual illustrations. Contents subject to change without notice. EI / Unite DS-4/2 (02.20)

# beyerdynamic

### DIMENSIONS

**Charger with Unite devices** 



### All dimensions in mm and [inch].

3 of 6

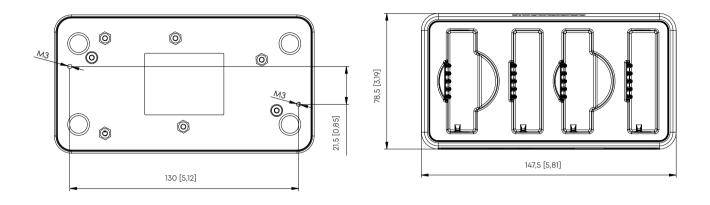
beyerdynamic GmbH & Co. KG Theresienstr. 8 -74072 Heilbronn – Germany Tel. +49 (0) 71 31 / 617 - 300 · info@beyerdynamic.de · www.beyerdynamic.com

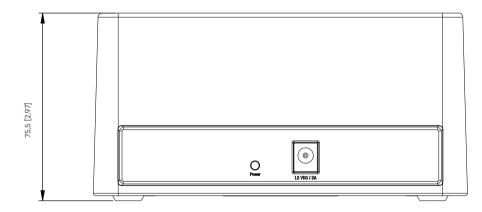
For further distributors worldwide, please go to www.beyerdynamic.com Non-contractual illustrations. Contents subject to change without notice. EI / Unite DS-4/2 (02.20)



### DIMENSIONS

Charger without devices





All dimensions in mm and [inch].

### 4 of 6

beyerdynamic GmbH & Co. KG Theresienstr. 8 -74072 Heilbronn – Germany Tel. +49 (0) 71 31 / 617 - 300 · info@beyerdynamic.de · www.beyerdynamic.com

For further distributors worldwide, please go to www.beyerdynamic.com Non-contractual illustrations. Contents subject to change without notice. EI / Unite DS-4/2 (02.20)



## **DRILLING TEMPLATE**

**Bottom** view of the device. Outer edges are the external dimensions of the charger. The template is rotationally symmetrical. Scale 1:1

Attention: Before drilling, please make sure that there are no gas, electricity, water and sewage pipes at the drilling locations. Damage may result in danger to life or damage to property! The **maximum** penetration depth of the screws (M3) is 6 mm including base plate.

5 of 6

beyerdynamic GmbH & Co. KG Theresienstr. 8 •74072 Heilbronn – Germany Tel. +49 (0) 71 31 / 617 - 300 • info@beyerdynamic.de • www.beyerdynamic.com

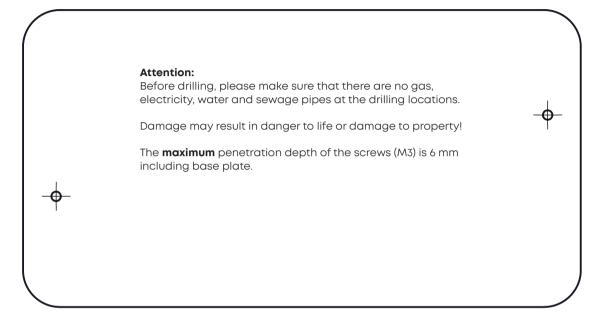
For further distributors worldwide, please go to www.beyerdynamic.com Non-contractual illustrations. Contents subject to change without notice. EI / Unite DS-4/2 (02.20)



## **DRILLING TEMPLATE**

**Top** view of the device. Outer edges are the external dimensions of the charger. The template is rotationally symmetrical. Scale 1:1

Rear of the device (connections)



6 of 6

beyerdynamic GmbH & Co. KG Theresienstr. 8 •74072 Heilbronn – Germany Tel. +49 (0) 71 31 / 617 - 300 • info@beyerdynamic.de • www.beyerdynamic.com

beyerdynamic

For further distributors worldwide, please go to www.beyerdynamic.com Non-contractual illustrations. Contents subject to change without notice. E2/ Unite DS-4/2 (06.20)